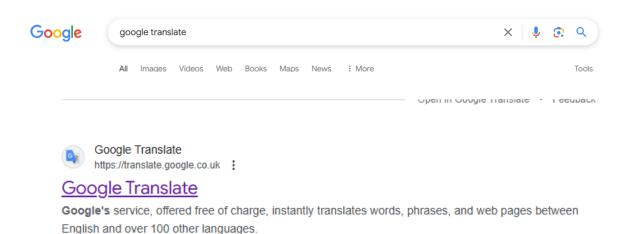
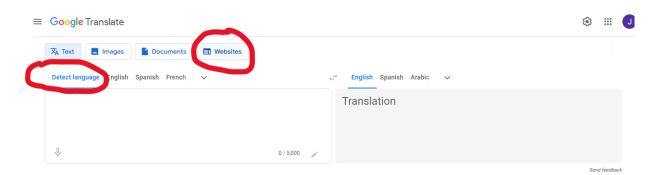
How to use Google translate with this website.

1. In your browser, go to Google Translate. You can find this by searching for google translate and then clicking on the link in the search results to open the website.

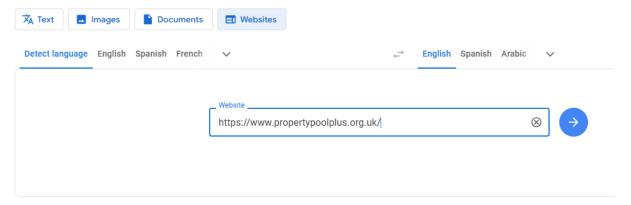


2. Once the website has opened at the top, click Websites. It is recommended to

set the original language to 'Detect language'.



3. In the 'Website', enter the Property Pool Plus website as shown below and then click on the blue arrow.



4. To translate a page to a different language click on the

